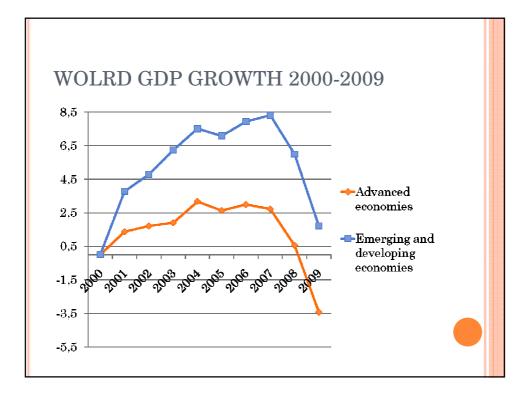


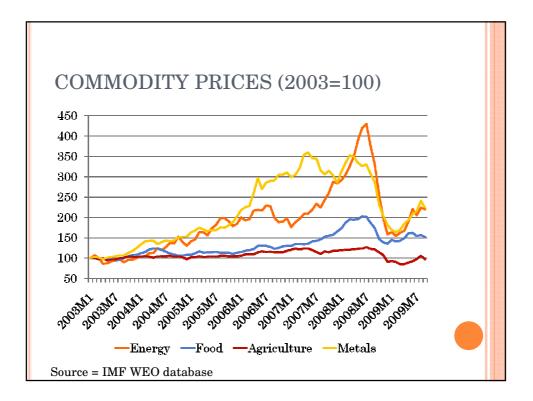
LAC HAS BEEN HARD HIT, BUT IS NOT THE HARDEST HIT REGION

LAC has benefitted from:

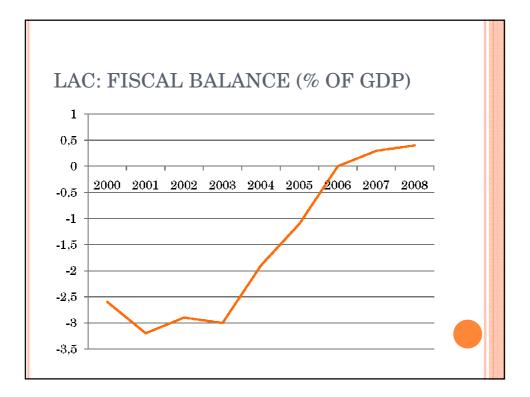
- Favorable external conditions in the form of high commodity prices and rising demand from primary commodities from Asia
- Strong macroeconomic fundamentals

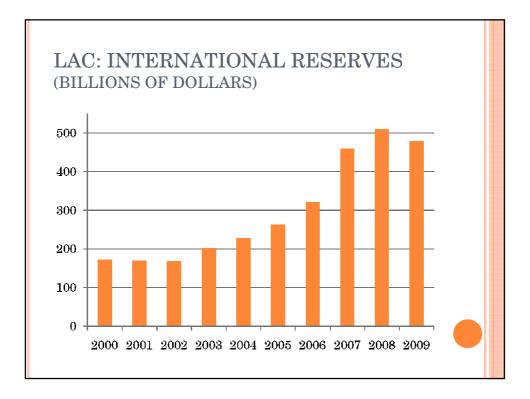










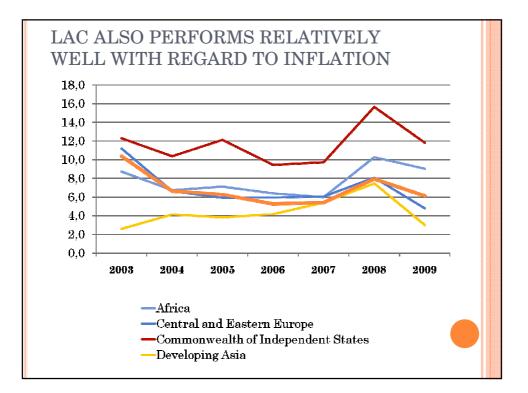




LAC HAS BEEN HARD HIT, BUT IS NOT THE HARDEST HIT REGION

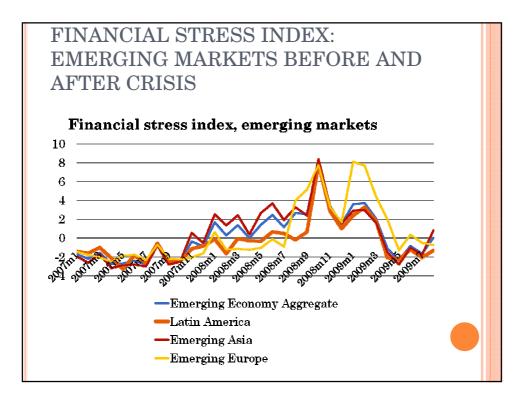
Economic growth difference between 2009 and 2007, major geographic areas

	2007	2008	2009	2009-2007
CIS and Mongolia	8.6	5.5	-5.8	-14.4
Asian NICs	5.7	1.6	-5.2	-10.9
Central and Eastern Europe	5.4	2.9	-5.0	-10.4
LAC	5.7	4.2	-2.6	-8.3
Developing Asia	10.6	7.7	5.5	-5.1
Middle East	6.3	5.9	2.0	-4.3
World	5.2	3.2	-1.4	-6.6
Source: IMF and Goldstein and	Xie (20	09)		

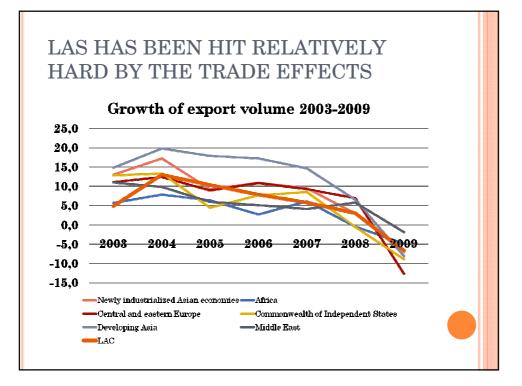


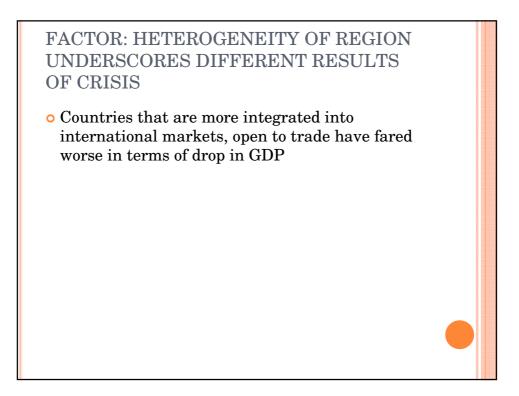














Economic growth 2 countries (ran				
Country	2007	2009	2009-2007	
Mexico	3.3	-7.3	-10.7	
Paraguay	6.8	-4.5	-11.3	
Jamaica	1.5	-3.6	-5.1	
Argentina	8.7	-2.5	-11.2	
El Salvador	4.7	-2.5	-7.2	
Honduras	6.3	-2.0	-8.3	
Venezuela	8.4	-2.0	-10.4	
Chile	4.7	-1.7	-6.4	
Ecuador	2.5	-1.0	-3.5	
Brazil	5.7	-0.7	-6.3	
Colombia	7.5	-0.3	-7.8	
Guatemala	6.3	0.4	-5.9	
Dominican Republic	8.5	0.5	-8.0	
Jruguay	7.6	0.6	-7.0	
Peru	8.9	1.5	-7.4	
Bolivia	4.6	2.8	-1.8	

